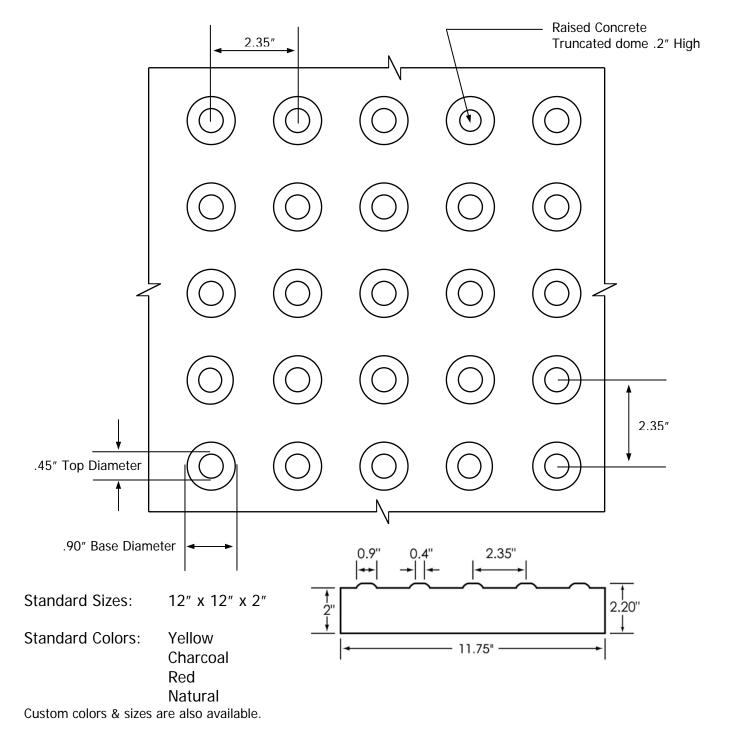


National Distribution 888-380-5575

# **Detectable Warning Pavers**

## Product Diagram - In Line



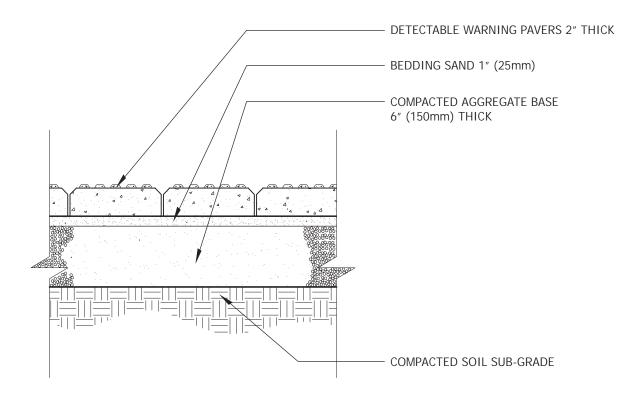


DETECTABLE WARNING PAVERS

INSTALLATION DIAGRAM - SAND-SET OVER COMPACTED BASE

National Distribution
Toll Free: 888-380-5575

Tel: 213-380-5560 Fax: 213-380-5561



- 1. DRAINS MAY BE NECESSARY IN SLOW DRAING SUBGRADE.
- 3. CONCRETE PAVERS SHOULD BE PLACED IN A CEMENT TREATED BASE IF SOIL IS EXTREMELY WEAK OR CONSTANTLY SATURATE.
- 4. PLASTIC, STEEL, ALUMINUM OR PRECAST CONCRETE EDGING MAY BE USED.
- 5. JOINTS SHOULD BE SWEPT WITH SAND.

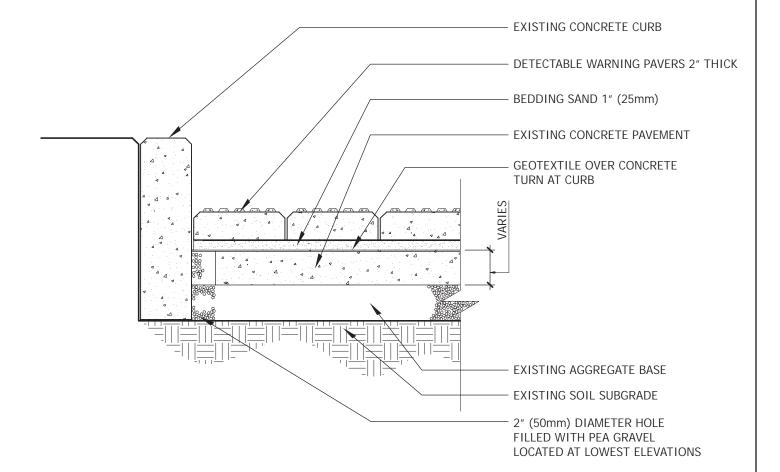


DETECTABLE WARNING PAVERS

INSTALLATION DIAGRAM - SAND-SET OVER EXISTING CONCRETE

National Distribution
Toll Free: 888-380-5575

Tel: 213-380-5560 Fax: 213-380-5561



- 1. EXISTING ASPHALT OR CONCRETE PAVEMENT SHALL BE THOROUGHLY INSPECTED FOR AREAS IN NEED OF PATCHING ORE REPLACEMENT.
- 2. CONDUCT ALL REPAIRS AND FILL ALL CRACKS GREATER THAN 1/4" (7mm) WIDE PRIOR TO PLACING GEOTEXTILE, SAND AND PAVERS.
- 3. PROVIDE DRAINAGE OF SAND LAYER THROUGH PEA GRAVEL FILLED WEEP HOLE(S) OR CATCH BASIN.

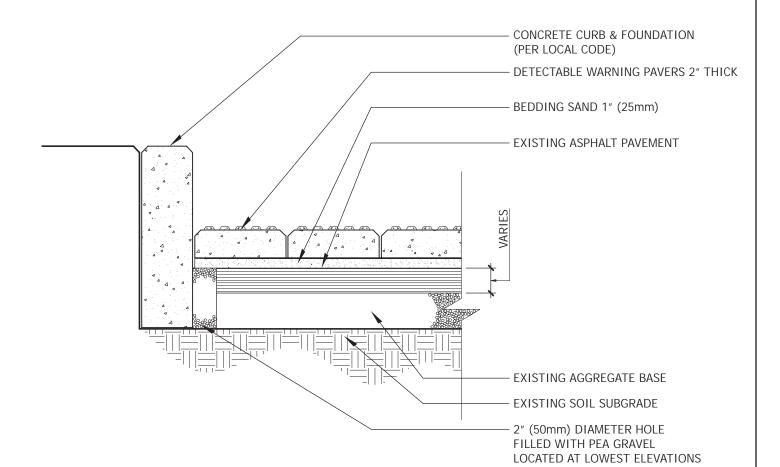


DETECTABLE WARNING PAVERS

INSTALLATION DIAGRAM - SAND-SET OVER EXISTING ASPHALT

National Distribution
Toll Free: 888-380-5575

Tel: 213-380-5560 Fax: 213-380-5561



- 1. EXISTING ASPHALT OR CONCRETE PAVEMENT SHALL BE THOROUGHLY INSPECTED FOR AREAS IN NEED OF PATCHING ORE REPLACEMENT.
- 3. PROVIDE DRAINAGE OF SAND LAYER THROUGH PEA GRAVEL FILLED WEEP HOLE(S) OR CATCH BASIN.
- 3. JOINTS SHOULD BE SWEPT WITH SAND

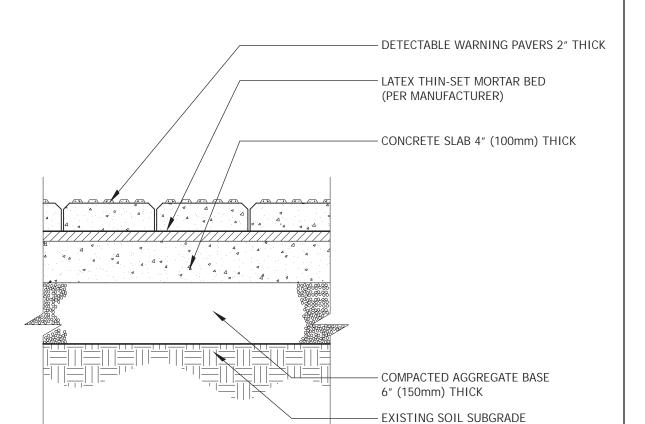


DETECTABLE WARNING PAVERS

INSTALLATION DIAGRAM - MORTAR THIN-SET OVER CONCRETE

National Distribution
Toll Free: 888-380-5575

Tel: 213-380-5560 Fax: 213-380-5561



- 1. CONCRETE SLAB SHALL BE SLOPED TO PROVIDE COMPLETE SURFACE DRAINAGE.
- 2. PROVIDE SUBSURFACE DRAINAGE AS REQUIRED.
- 3. SLAB TO HAVE STEEL TROWEL AND FINE BROOM FINISH. DO NOT USE CURING COMPOUNDS.
- 4. MAXIMUM VARIATION IN SLAB 1/4" IN 10'
- 5. EXPANSION JOINTS ARE MANDATORY. ARCHITECT MUST SPECIFY LOCATION AND DETAILS ON DRAWING.

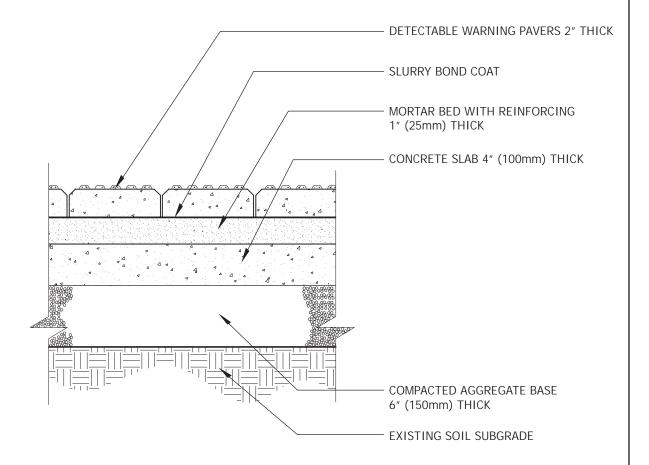


DETECTABLE WARNING PAVERS

INSTALLATION DIAGRAM - MORTAR THICK-SET OVER CONCRETE

National Distribution
Toll Free: 888-380-5575

Tel: 213-380-5560 Fax: 213-380-5561



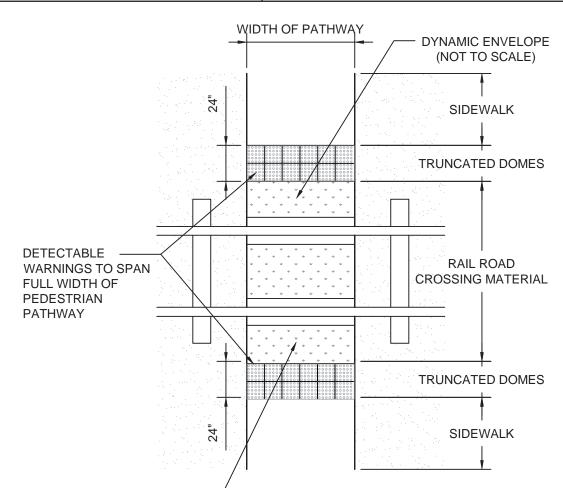
- 1. CONCRETE SLAB SHALL BE SLOPED TO PROVIDE COMPLETE SURFACE DRAINAGE.
- 2. PROVIDE SUBSURFACE DRAINAGE AS REQUIRED.
- 3. SLAB TO HAVE STEEL TROWEL AND FINE BROOM FINISH. DO NOT USE CURING COMPOUNDS.
- 4. MAXIMUM VARIATION IN SLAB 1/4" IN 10'
- 5. EXPANSION JOINTS ARE MANDATORY. ARCHITECT MUST SPECIFY LOCATION AND DETAILS ON DRAWING.
- 6. JOINTS SHOULD BE SWEPT WITH SAND OR GROUT.



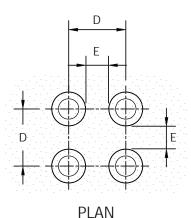
APPLICATION DIAGRAM - RAIL ROAD CROSSING

National Distribution
Toll Free: 888-380-5575

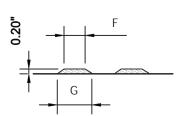
Tel: Fax: 213-380-5560 213-380-5561



DETECTABLE WARNINGS SHALL BE PLACED NO CLOSER THAN THE CLOSEST EDGE OF THE "DYNAMIC ENVELOPE" (GENERALLY CONSIDERED TO BE NO CLOSER THAN 3 FEET SETBACK FROM KNOWN <u>PROTRUSIONS</u> OF THE RAIL VEHICLE OR DEVICE). IF ENTRY TO RAIL IS GATED, DETECTABLE WARNINGS ARE TO BE PLACED ON THE NON RAIL SIDE WHENEVER POSSIBLE.



		MIN.	MAX.
	D	1.60"	2.40"
	E	.65"	1.50"
	F	.45"	.80"
	G	.90"	1.40"



**ELEVATION** 

GENERAL NOTES: APPLY TO ALL OF THE ABOVE PRODUCTS

1. INSTALLATION MUST BE COMPLETED IN ACCORDANCE WITH TILE TECH PAVERS PRODUCT SPECIFICATIONS.

- 2. DRAWING NOT TO SCALE.
- 3. CONTRACTOR'S NOTE: FOR PRODUCT AND COMPANY INFORMATION VISIT www.TILETECHPAVERS.com

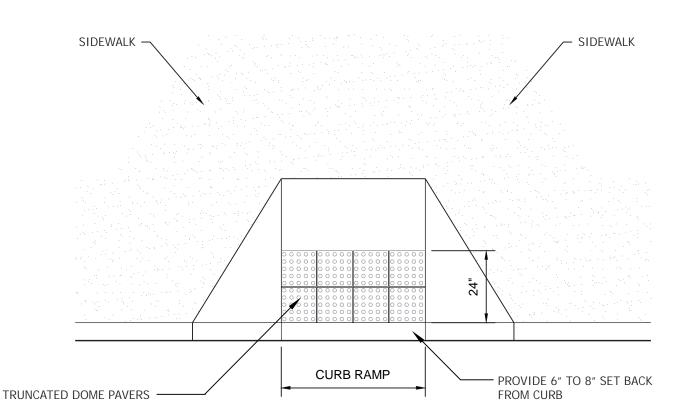


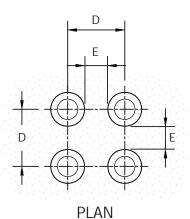
DETECTABLE WARNING PAVERS

APPLICATION DIAGRAM - CURB RAMP

National Distribution
Toll Free: 888-380-5575

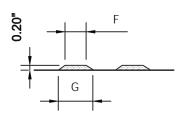
Tel: 213-380-5560 Fax: 213-380-5561





12"x12"x2"

		MIN.	MAX.
	D	1.60"	2.40"
	E	.65"	1.50"
	F	.45"	.80"
	G	.90"	1.40"



**ELEVATION** 

- 1. INSTALLATION MUST BE COMPLETED IN ACCORDANCE WITH TILE TECH PAVERS PRODUCT SPECIFICATIONS.
- 2. DRAWING NOT TO SCALE.
- 3. CONTRACTOR'S NOTE: FOR PRODUCT AND COMPANY INFORMATION VISIT www.TILETECHPAVERS.com

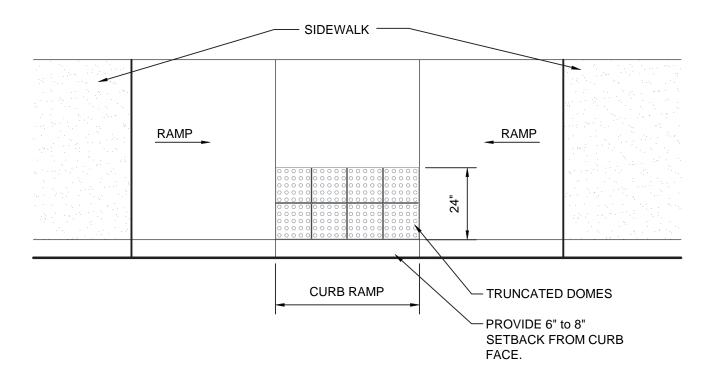


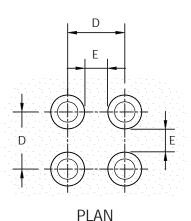
DETECTABLE WARNING PAVERS

APPLICATION DIAGRAM - TRANSITION CURB RAMPS


National Distribution
Toll Free: 888-380-5575

Tel: 213-380-5560 Fax: 213-380-5561





	MIN.	MAX.
D	1.60"	2.40"
Е	.65"	1.50"
F	.45"	.80"
G	.90"	1.40"



**ELEVATION** 

. \_ ...

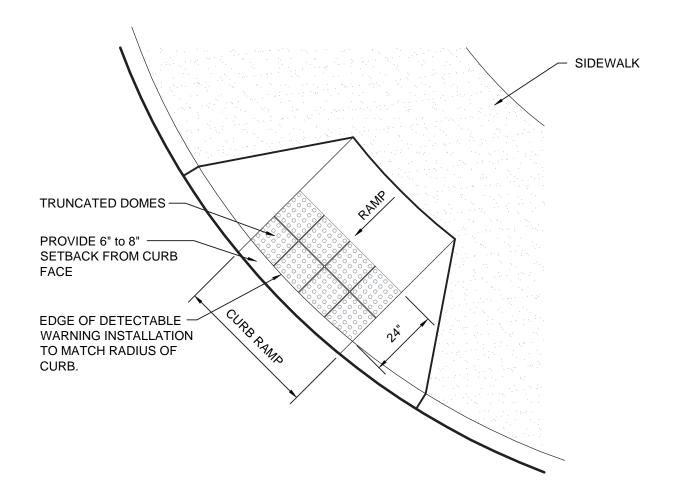
- 1. INSTALLATION MUST BE COMPLETED IN ACCORDANCE WITH TILE TECH PAVERS PRODUCT SPECIFICATIONS.
- 2. DRAWING NOT TO SCALE.
- 3. CONTRACTOR'S NOTE: FOR PRODUCT AND COMPANY INFORMATION VISIT www.TILETECHPAVERS.com

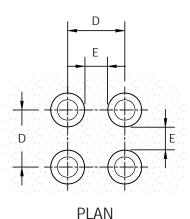


APPLICATION DIAGRAM - SHARED CURB RAMP


National Distribution
Toll Free: 888-380-5575

Tel: 213-380-5560 Fax: 213-380-5561





	MIN.	MAX.
D	1.60"	2.40"
Е	.65"	1.50"
F	.45"	.80"
G	.90"	1.40"



**ELEVATION** 

- 1. INSTALLATION MUST BE COMPLETED IN ACCORDANCE WITH TILE TECH PAVERS PRODUCT SPECIFICATIONS.
- 2. DRAWING NOT TO SCALE.
- 3. CONTRACTOR'S NOTE: FOR PRODUCT AND COMPANY INFORMATION VISIT www.TILETECHPAVERS.com



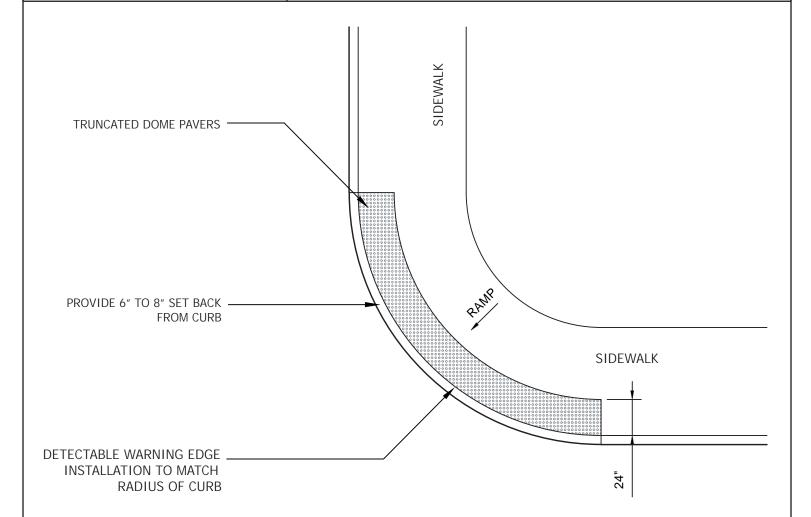
D

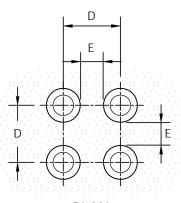
#### DETECTABLE WARNING PAVERS

APPLICATION DIAGRAM - BLENDED CURB

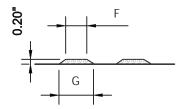
National Distribution
Toll Free: 888-380-5575

Tel: 213-380-5560 Fax: 213-380-5561





		MIN.	MAX.
	D	1.60"	2.40"
	Е	.65"	1.50"
	F	.45"	.80"
	G	.90"	1.40"



PLAN

**ELEVATION** 

- 1. INSTALLATION MUST BE COMPLETED IN ACCORDANCE WITH TILE TECH PAVERS PRODUCT SPECIFICATIONS.
- 2. DRAWING NOT TO SCALE.
- 3. CONTRACTOR'S NOTE: FOR PRODUCT AND COMPANY INFORMATION VISIT www.TILETECHPAVERS.com

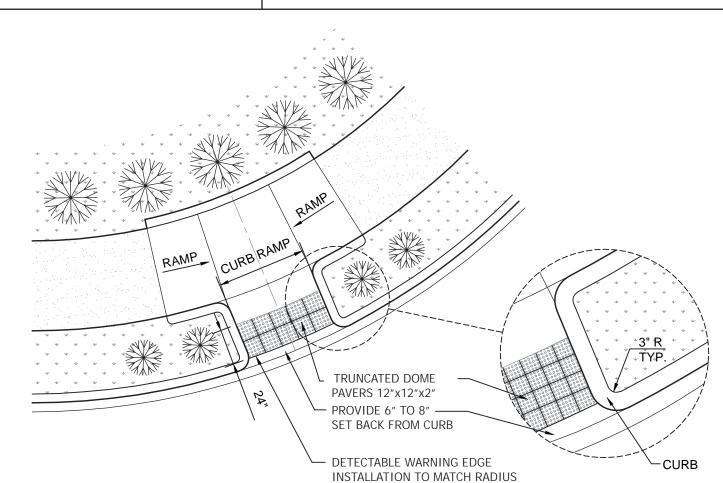


DETECTABLE WARNING PAVERS

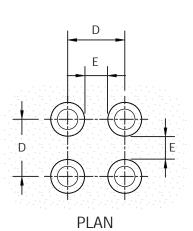
APPLICATION DIAGRAM - CURB RAMP

National Distribution
Toll Free: 888-380-5575

Tel: Fax: 213-380-5560 213-380-5561

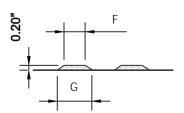


### **CURB RADIUS DETAIL**



	MIN.	MAX.
D	1.60"	2.40"
Е	.65"	1.50"
F	.45"	.80"
G	.90"	1.40"

OF CURB



**ELEVATION** 

- 1. INSTALLATION MUST BE COMPLETED IN ACCORDANCE WITH TILE TECH PAVERS PRODUCT SPECIFICATIONS.
- 2. DRAWING NOT TO SCALE.
- 3. CONTRACTOR'S NOTE: FOR PRODUCT AND COMPANY INFORMATION VISIT www.TILETECHPAVERS.com

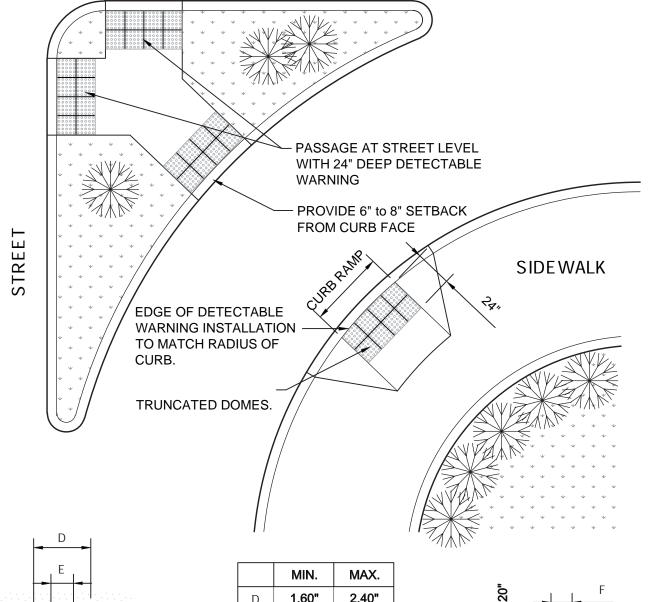


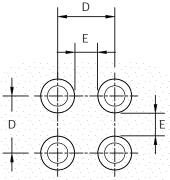
DETECTABLE WARNING PAVERS

APPLICATION DIAGRAM - REFUGE ISLAND

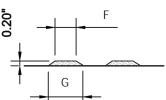
National Distribution
Toll Free: 888-380-5575

Tel: 213-380-5560 Fax: 213-380-5561





	MIN.	MAX.
D	1.60"	2.40"
Е	.65"	1.50"
F	.45"	.80"
G	.90"	1.40"



**ELEVATION** 

GENERAL NOTES: APPLY TO ALL OF THE ABOVE PRODUCTS

- 1. INSTALLATION MUST BE COMPLETED IN ACCORDANCE WITH TILE TECH PAVERS PRODUCT SPECIFICATIONS.
- 2. DRAWING NOT TO SCALE.

**PLAN** 

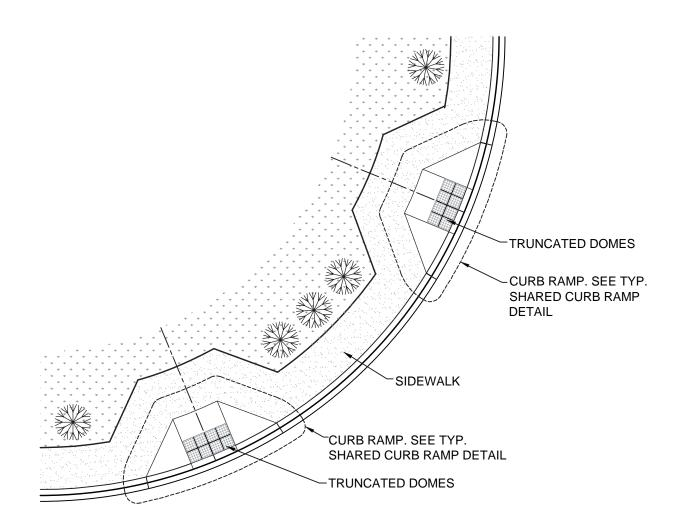
3. CONTRACTOR'S NOTE: FOR PRODUCT AND COMPANY INFORMATION VISIT www.TILETECHPAVERS.com

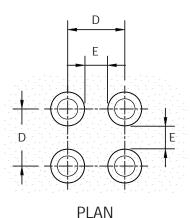


APPLICATION DIAGRAM - PERPENDICULAR CORNER CURB RAMPS

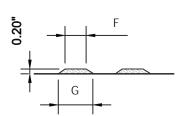
National Distribution
Toll Free: 888-380-5575

Tel: 213-380-5560 Fax: 213-380-5561





		MIN.	MAX.
	D	1.60"	2.40"
	E	.65"	1.50"
	F	.45"	.80"
	G	.90"	1.40"



**ELEVATION** 

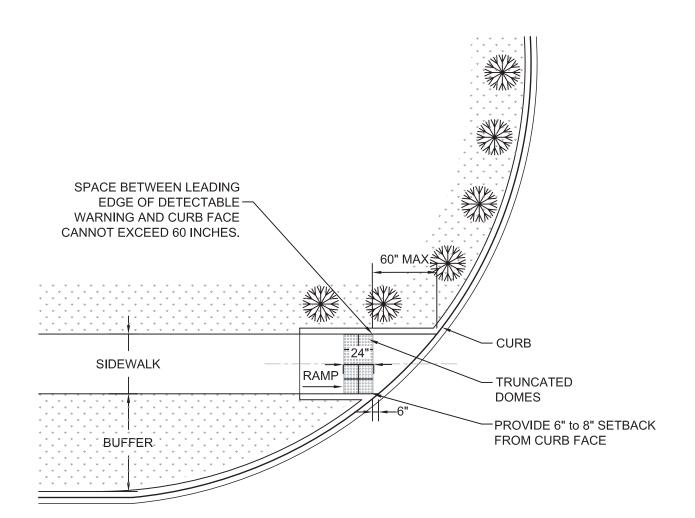
- 1. INSTALLATION MUST BE COMPLETED IN ACCORDANCE WITH TILE TECH PAVERS PRODUCT SPECIFICATIONS.
- 2. DRAWING NOT TO SCALE.
- 3. CONTRACTOR'S NOTE: FOR PRODUCT AND COMPANY INFORMATION VISIT www.TILETECHPAVERS.com

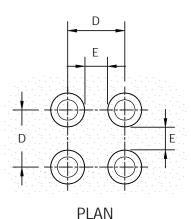


APPLICATION DIAGRAM - SIDEWALK CURB RAMPS

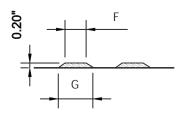
National Distribution
Toll Free: 888-380-5575

Tel: 213-380-5560 Fax: 213-380-5561





	MIN.	MAX.
D	1.60"	2.40"
Е	.65"	1.50"
F	.45"	.80"
G	.90"	1.40"



**ELEVATION** 

- 1. INSTALLATION MUST BE COMPLETED IN ACCORDANCE WITH TILE TECH PAVERS PRODUCT SPECIFICATIONS.
- 2. DRAWING NOT TO SCALE.
- 3. CONTRACTOR'S NOTE: FOR PRODUCT AND COMPANY INFORMATION VISIT www.TILETECHPAVERS.com